

ELECTRICAL CONNECTING DRAWING FOR COOL WHITE & WARM WHITE LIGHT BAR

AC 60W POWER DC + + AC100-277V/50-60Hz AC 60W POWER 24V	-🛄 Light Bar] 🖽 📃 Light Bar	Light Bar 60W Max
INPUT: AC 96W POWER DC 24V + + AC100-277V/50-60Hz - - - - -	-D Light Bar] 🖽 📃 Light Bar	Light Bar 96W Max

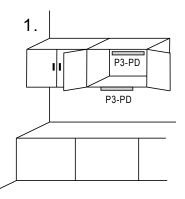
· Please make sure that the total power of the run does not exceed the rating of the driver

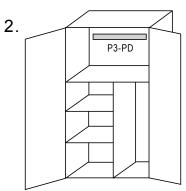
Description

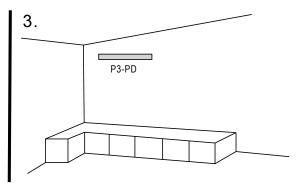
LED Light Bar is a 24V interlocking rigid LED strip. Produces even illumination without hot spots from 6" to 48" length and 3/4" by 5/8" profile. Optional 90 degree swivel mounts for versatility. CV dimmable driver specified separately. DC. Open power feed and various jumper connector are also available. Max 20 ft run or 40 ft (20 ft off each power feed) with center feed from same driver. 3000K or 4000K,340 lumens per foot 90+ CRI ETL listed for USA & Canada.

Mounting Ambient

- 1. This product can be applied to kitchen cabinet installation
- 2. This product can be applied to Clothes Closet installation
- 3. This product can be applied to indoor environment installation





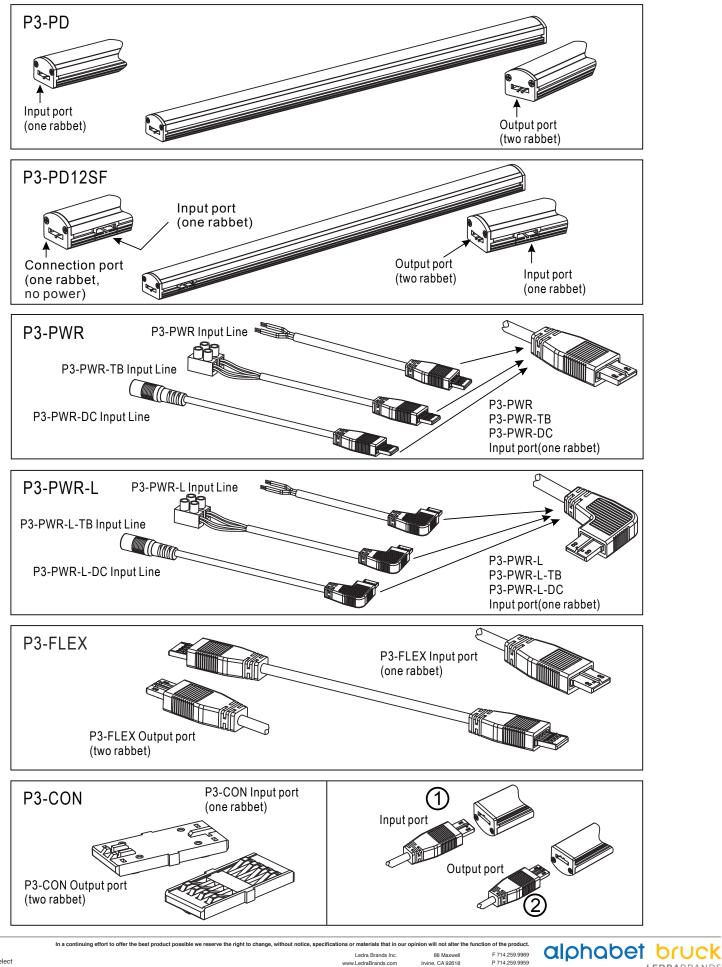


alphabet bruck

LEDRABRANDS

In a continuing effort to offer the best product possible we reserve the right to change, without notice, specifications or materials that in our opinion will not alter the function of the product. Ledra Brands Inc. 88 Maxwell F 714.259.9969 www.LedraBrands.com Irvine, CA 92618 P 714.259.9959

EDbar Installation Instructions



www.LedraBrands.com

Irvine, CA 92618

LEDRABRANDS