

4" Round Up and Down IP65 Wall

| PROJECT INFORMATION | | | |
|---------------------|--|------|--|
| JOB NAME | | TYPE | |
| ORDERING CODE | | | |

| 35° - 50° BEAM (Note: Specifications are subject to change without notice) | | | |
|---|--------------------------|-------------------|--|
| 14mm COB PERFORMANCE DATA | | | |
| LED LIGHT ENGINE | NOMINAL DELIVERED LUMENS | SYSTEM Wattage | |
| 15LM | 1560LM @30K/90CRI | 18W | |
| 2x9W, 780lm up, 780lm down. Delived lumens based on 35D optic(see page 2). | | | |



- Pre finish anodizing process for corrosive-inhibiting protection
- 2 Finish options: Anthracite or Silver
- 3000K or 4000K CCT options
- 35° 50° Optical beam control
- Louver (Slit) accessory
- IP65 Rated

DIMMING AND CONTROLS

■ 0-10V dimming

CONSTRUCTION

- Extruded aluminum housing
- Anodized and powder coat finish
- Mount to 3-1/2" to 4" octagonal or 4" square recessed junction box

- LED: Zigen ZG6BGE34W0S
- SDCM: 3-step MacAdam Ellipse
- Lumen Maintenance: L₇₀ > 50,000 hrs

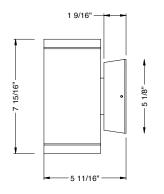
LISTING

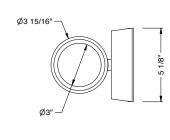
- ETLus Listed to UL1598 (suitable for wet locations)
- cETL Listed to CSA C22.2 #250.0
- Warranty: 5 year limited warranty

ELECTRICAL

- 120V-277V
- Ambient operating temperature -20°C/-4°F to +40°C/+104°F

WALL







| | PROJECT INFORMATION | |
|--------|---------------------|------|
| | JOB NAME | ТҮРЕ |
| TUJU-K | ORDERING CODE | |
| | | |

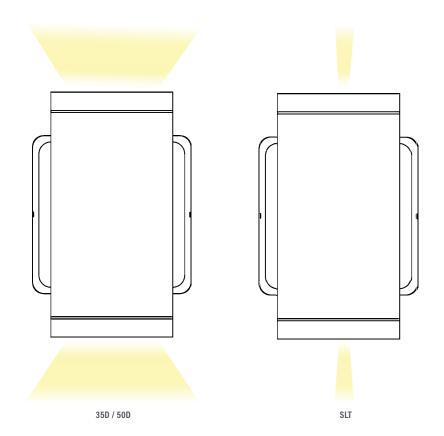
| BEAM ORDERING CODE | | | | | | |
|--------------------|-----------------------------|---|---------------------------------|-------|--------|--|
| SERIES | EXT | exterior | | | | |
| ТҮРЕ | 4UD | 4" wall up and down, 19W, 710 lm up, 710 lm down | | | | |
| LED | SW | standard white | | | | |
| | 15LM | 1560 lm , 780 lm Up / 780 lm Down | | | | |
| DELIVERED | Standard Co | Configuration: 3000K | | | | |
| LUMENS | Calculated E Multiplier] | Calculated Delivered Lumens = [Delivered Lumen Value] x [CCT Multiplier] x [Optic Multiplier] | | | | |
| | 30K | 3000K | CCT | 3000K | 4000K | |
| CCT | | | CRI | 90 | 90 | |
| 501 | 40K | 4000K | CCT MULTIPLIER FOR LUMEN OUTPUT | 1 | 1.1 | |
| CRI | 90 | 90 CRI | | | | |
| OPTIC & | 35D | 35° reflector | | | (1.00) | |
| LM MULTIPLIER | 50D | 50° reflector | | | (1.00) | |
| SEE PAGE 3 | SLT | 84° x 14° louver | | | (0.12) | |
| FINISH | BK | anthracite | | | | |
| FINISH | SV | silver | | | | |

| BEAM ORDERING CODE | | | |
|---------------------|---------|--|--|
| MOUNTING OPTIONS | W | wall mount | |
| VOLTAGE | UNV-10V | 120V-277V integrated driver, flicker free 0-10V dimming to 10% | |

| YOUR COMPLETED ORDERING CODE | | | | | |
|---|--|--|--|--|--|
| | | | | | |
| | | | | | |
| Follow the steps to specify your fixture, example: | | | | | |
| EXT - 4UD - SW - 15LM - 30K - 90 - SLT - 24D - BK - W - UNV - 10V | | | | | |

NOTES

1. Slit louver for light affect, not available with 35D/50D.






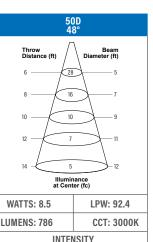
| PROJECT INFORMATION | | | |
|---------------------|--|------|--|
| JOB NAME | | TYPE | |
| ORDERING CODE | | | |

PHOTOMETRIC DATA

| 15LM CCT MULTIPLIERS | | |
|---|--|--|
| 90CRI | | |
| 3000K 1 | | |
| 4000K 1.1 | | |
| FC Formula = CBCP / Distance ² | | |



| at center (ic) | | |
|----------------|------------|--|
| WATTS: 8.5 | LPW: 92.1 | |
| LUMENS: 783 | CCT: 3000K | |
| INTENSITY | | |
| DEGREE | CANDELA | |
| 0 | 1383 | |
| 5 | 1324 | |
| 15 | 886 | |
| 25 | 468 | |
| 35 | 252 | |
| 45 | 23 | |
| | | |



| UMENS: 786 | CCT: 3000K | | | |
|------------|------------|--|--|--|
| INTENSITY | | | | |
| DEGREE | CANDELA | | | |
| 0 | 1018 | | | |
| 5 | 995 | | | |
| 15 | 739 | | | |
| 25 | 477 | | | |
| 35 | 336 | | | |
| 45 | 38 | | | |
| | | | | |